Monthly Reporting

Report from 01 January 2017 to 31 January 2017 Report for Resource Pool XC on ARCHER

A total of 1,317,772.797 kAU were available during this period.

Use and Allocations (by Project)

In the following table, Charged refers to usage which was charged against the project Allocation; whereas Used refers to usage including uncharged time. Uncharged time can arise from use of the Low Priority queue and/or during times when charging is disabled on the service.

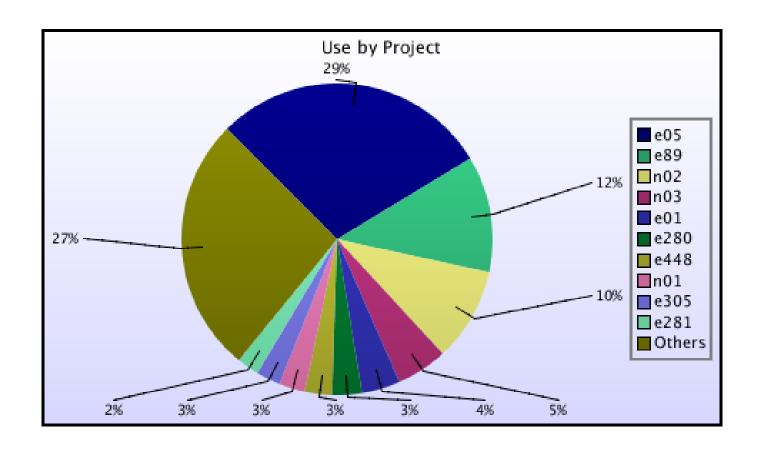
The (Allocation) column is the time allocated to the project, scaled according to the reporting period and shown as a fraction of the available resources. If this report period is a sub-period of the Allocation period then the SAFE calculates the Allocation for this sub-period based on a linear spend profile of the total Allocation. If the usage for a project is not linear across the full Allocation period the the Use can be larger than the extrapolated Allocation.

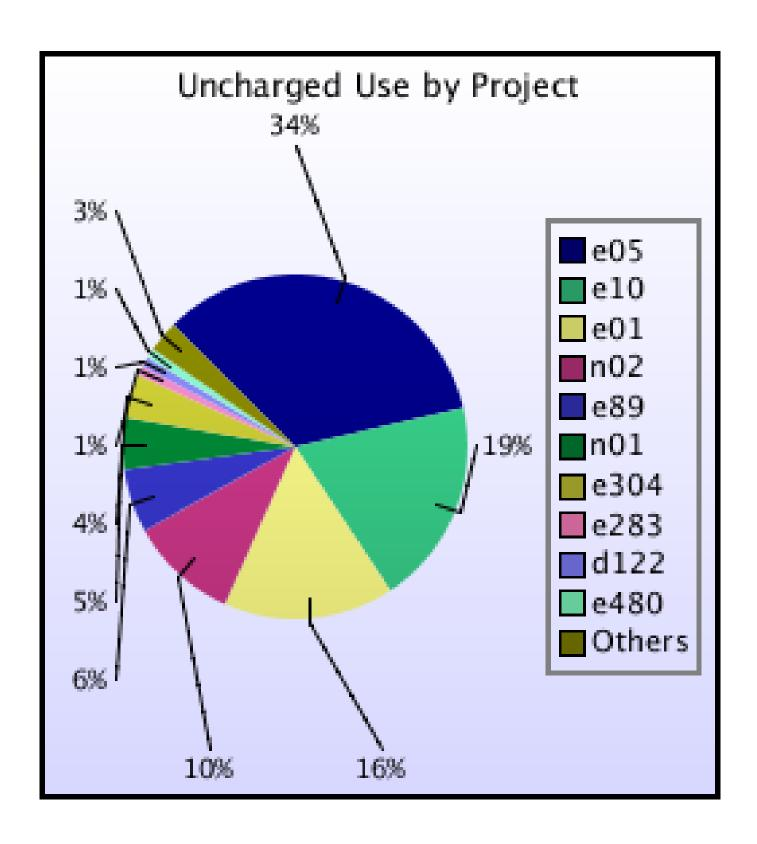
Project	Project	Number	Charged	Charged	Used kAUs	Utilisation	Allocated	Allocation
	Class	of Jobs	kAUs	Utilisation			kAUs	
e01	Consortia	604	41,954.6	3.18%				
e05	Consortia	9,292	310,371.9	23.55%	313,206.0	23.77%	245,302.2	
e89	Consortia	10,554	130,460.9	9.90%			135,334.5	
e280	Consortia	24,152	33,202.4	2.52%	33,202.8	2.52%	39,491.8	3.00%
e281	Consortia	683	25,093.7	1.90%	25,094.8	1.90%	21,667.1	1.64%
e283	Consortia	347	13,539.8	1.03%	13,618.1	1.03%	17,622.2	1.34%
e305	Consortia	948	27,418.7	2.08%	27,428.1	2.08%	22,162.6	1.68%
e410	Leadership Awards	37	7,613.3	0.58%	7,613.3	0.58%	8,565.5	0.65%
e411	Leadership Awards	946	13,215.9	1.00%	13,215.9	1.00%	13,359.3	1.01%
e412	Leadership	12	656.0	0.05%	656.0	0.05%	8,672.3	0.66%
	Awards						-,-	
e421	Leadership Awards	7	6,654.8	0.51%	6,654.8	0.51%	18,068.3	1.37%
e426	Leadership Awards	0	0.0	0.00%	0.0	0.00%	11,991.7	0.91%
e453	Leadership Awards	2,369	2,214.1	0.17%	2,214.3	0.17%	4,796.7	0.36%
e460	Leadership Awards	121	2,278.1	0.17%	2,278.1	0.17%	11,634.7	0.88%
e461	Leadership Awards	414	18,386.5	1.40%	18,386.5	1.40%	8,565.5	0.65%
e462	Leadership Awards	66	1,389.0	0.11%	1,389.7	0.11%	5,950.1	0.45%
e463	Leadership Awards	0	0.0	0.00%	0.0	0.00%	16,573.1	1.26%
e464	Leadership Awards	106	3,183.8	0.24%	3,183.8	0.24%	9,946.4	0.75%
e465	Leadership Awards	55	11,507.7	0.87%	11,507.7	0.87%	19,957.9	1.51%
e466	Leadership Awards	21	4,962.0	0.38%	4,962.2	0.38%	11,649.1	0.88%
e467	Leadership Awards	31	24,068.9				9,517.8	
e468	Leadership Awards	74	8,227.9	0.62%			11,855.9	0.90%
e469	Leadership Awards	121	2,781.7	0.21%	2,781.7	0.21%	23,973.1	1.82%
e507	Leadership Awards	195	513.8				8,422.0	
e509	Leadership Awards	164	542.7	0.04%	542.7	0.04%	6,813.2	0.52%
e510	Leadership Awards	6	5.5	0.00%	5.5	0.00%	8,565.5	0.65%

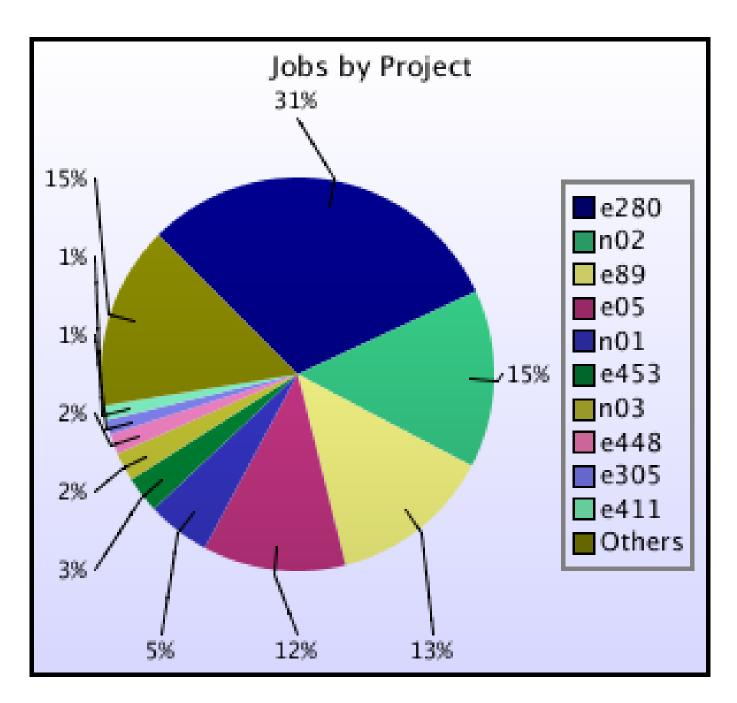
Project	Project Class	Number of Jobs	Charged kAUs	Charged Utilisation	Used kAUs	Utilisation	Allocated kAUs	Allocation
n07	Leadership Awards	136	10,316.5	0.78%	10,316.5	0.78%	6,546.0	0.50%
n08		28	520.5	0.04%	520.6	0.04%	9,615.3	0.73%
c01	Class1a	96	717.2					
e10		40	2,533.6					
e174		83	2,156.8		2,156.8			
e229		15	2,784.1	0.21%	2,784.1			
e272		189	8,877.3					
e291	Class1a	107	17.4	0.00%	17.4		204.7	0.02%
e300		20	0.8		0.8		581.9	
e304		225	1,420.3		1,764.0		5,606.8	
e331	Class1a	0	0.0		0.0		1,366.6	
e341	Class1a	0	0.0		0.0			
e358		106	430.7	0.03%	430.7		748.8	
e365		67	4,782.7	0.36%	4,782.7		549.5	
e375		0	0.0	0.00%	0.0		2,910.9	
e378		0	0.0		0.0		4,933.3	
e385		0	0.0		0.0			
e403		0	0.0	0.00%	0.0		51.4	
e429		204	21,390.5		21,390.5			
e431	Class1a	13	11.9		11.9			
e432		94 514	2,271.1 13,766.4	0.17% 1.04%	2,271.1 13,772.6		5,053.7 17,583.8	
e446 e448		1,315	30,991.6		30.991.6		21,291.2	
e446 e451	Class1a Class1a	1,313	490.0		490.0			
e451		0	0.0	0.00%	0.0			0.30%
e474		182	645.1	0.05%	645.1		1,113.3	
e475		102	284.1	0.02%	284.1		2,526.6	
e477	Class1a	12	1,280.3		1,280.3		4,282.8	
e480		87	5,981.9		6,056.8		5,942.0	
e499		17	638.1	0.05%				
e516		96	10,052.8		10,052.8		6,587.5	
e520		0	0.0		0.0		856.6	
e523	Class1a	0	0.0	0.00%	0.0		3,426.2	
e348	Direct Access: ARCHER RAP	29	218.3	0.02%	218.3	0.02%	1,698.6	0.13%
e402		13	5.7	0.00%	5.7	0.00%	1,127.9	0.09%
	ARCHER RAP						,	
e483	Direct Access: ARCHER RAP	338	3,067.5		3,067.5	0.23%	3,236.3	0.25%
e484	Direct Access: ARCHER RAP	91	2,555.5	0.19%	2,590.9	0.20%	1,056.7	0.08%
e485		138	3,455.8	0.26%	3,455.8	0.26%	3,321.4	0.25%
e489	Direct Access: ARCHER RAP	1	0.0	0.00%	0.0	0.00%	956.6	0.07%
e491	Direct Access: ARCHER RAP	82	1,348.4	0.10%	1,348.4	0.10%	1,274.0	0.10%
e492	Direct Access: ARCHER RAP	190	1,299.0	0.10%	1,299.1	0.10%	3,406.6	0.26%
e494	Direct Access: ARCHER RAP	522	4,000.4	0.30%	4,000.4	0.30%	2,225.9	0.17%
e498	Direct Access: ARCHER RAP	26	674.3		674.3			
e500	Direct Access: ARCHER RAP	30	3,531.8					
e501	ARCHER RAP	0	0.0					
e504	ARCHER RAP	22	230.4					
e505	Direct Access: ARCHER RAP	133	3,090.9	0.23%	3,090.9	0.23%	2,951.7	0.22%

Project	Project Class	Number of Jobs	Charged kAUs	Charged Utilisation	Used kAUs	Utilisation	Allocated kAUs	Allocation
e511	Direct Access:	116	59.5		59.5	0.00%	2,547.9	0.19%
e486	ARCHER RAP Instant Access	5	1,262.7	0.10%	1,262.7	0.10%	101.9	0.01%
e487		66	91.1	0.01%	91.1		171.3	
e503		0	0.0	0.00%	0.0		110.8	0.01%
e506		0	0.0	0.00%	0.0		125.8	0.01%
e512	Instant Access	0	0.0	0.00%	0.0	0.00%	204.4	0.02%
e522	Instant Access	7	2.6	0.00%	2.6		192.3	0.01%
e524	Research	0	0.0	0.00%	0.0		6,155.7	0.47%
ecse0410	eCSE	0	0.0	0.00%	0.0		45.4	0.00%
i07	Industrial	0	0.0	0.00%	0.0		1,118.6	
e476	Training	95	868.0	0.07%	868.0		3,444.7	0.26%
e495	Training	30	724.6	0.05%	724.6		2,286.9	0.17%
e508	Training	303	1,577.4	0.12%	1,581.7		2,291.4	0.17%
e521 EPSRC Total	Training	157 57,389	145.4 840,814.9	0.01% 63.81%	145.4 847,661.6		383.5 986,620.3	0.03% 74.87%
n01	Consortia	4,102	28,825.5		29,228.1	2.22%	57,753.4	4.38%
n02	Consortia	11,556	106,045.8	8.05%	105,522.2		229,315.1	17.40%
n03	Consortia	1,870	57,732.3	4.38%	57,737.4		59,452.1	4.51%
NERC Total	CONSORTIA	17,528	192,603.5	14.62%	192,487.7	14.61%	346,520.5	26.30%
b16	Class1a	0	0.0	0.00%	0.0		293.9	0.02%
b18	Research	0	0.0	0.00%	0.0		925.3	0.07%
BBSRC Total		0	0.0	0.00%	0.0		1,219.3	0.09%
pr1u1351	DECI: EXEC	0	0.0	0.00%	0.0		5,386.6	
pr1u1352	DECI: EXEC	84	109.7	0.01%	109.7	0.01%	223.8	0.02%
pr1u1353	DECI: EXEC	0	0.0	0.00%	0.0		4,755.3	0.36%
pr1u1354	DECI: EXEC	24	2,077.4	0.16%	2,077.4		2,237.8	
pr1u1355	DECI: EXEC	0	0.0	0.00%	0.0		1,958.1	0.15%
pr1u1356	DECI: EXEC	10	554.4	0.04%	554.4	0.04%	979.0	0.07%
pr1u1357	DECI: EXEC	4	2.3	0.00%	2.3		1,435.4	0.11%
pr1u1358	DECI: EXEC	276	15,196.6	1.15%	15,255.2		5,874.6	
pr1u1359	DECI: EXEC DECI: EXEC	100	1,562.5		1,562.5	0.12% 0.08%	2,220.6	0.17% 0.26%
pr1u1360 pr1u1361	DECI: EXEC	143 20	1,021.6 1,070.7	0.08% 0.08%	1,070.7 1,070.7		3,491.4 3,772.2	0.26%
pr1u1361	DECI: EXEC	414	1,389.8	0.08%	1,070.7		824.5	0.29%
pr1u1302	DECI: HOME	0	0.0	0.00%	0.0		475.5	0.04%
pr1u1302	DECI: HOME	0	0.0	0.00%	0.0		0.1	0.00%
pr1u1303	DECI: HOME	0	0.0	0.00%	0.0		0.1	0.00%
pr1u1304	DECI: HOME	8	191.3		191.3		4,295.5	0.33%
pr1u1305	DECI: HOME	4	0.0	0.00%	71.0		0.1	0.00%
pr1u1306	DECI: HOME	0	0.0	0.00%	0.0	0.00%	0.1	0.00%
pr1u1307	DECI: HOME	0	0.0	0.00%	0.0		1,047.4	
pr1u1308		0	0.0				0.1	0.00%
pr1u1309		0	0.0	0.00%	0.0		0.1	0.00%
pr1u1310		0	0.0	0.00%	0.0		2,581.3	0.20%
pr1u1311	DECI: HOME	101	419.1	0.03%			678.3	0.05%
PRACE Total ecse0103	-005	1,188	23,595.4	1.79%	23,776.8		42,237.7	3.21%
ecse0103 ecse0311	eCSE eCSE	0 34	0.0 27.1	0.00% 0.00%	0.0 27.1	0.00% 0.00%	26.5 40.8	0.00% 0.00%
ecse0311			0.0				24.3	
ecse0601	eCSE		25.4	0.00%	25.4		45.4	0.00%
ecse0606		0	0.0				38.4	0.00%
ecse0706			0.9				41.9	
ecse0709		0	0.0	0.00%	0.0		36.0	0.00%
ecse0712			0.0		0.0		213.1	0.02%
ecse0715	eCSE	0	0.0	0.00%			42.0	0.00%
ecse0804		1	0.0	0.00%	0.0		38.1	0.00%
ecse0807	eCSE	97	52.1	0.00%	52.1	0.00%	39.0	0.00%
ecse0810		0	0.0		0.0		39.2	0.00%
ecse0814	eCSE	0	0.0	0.00%	0.0		45.5	
ecse0815	eCSE	0	0.0	0.00%	0.0		41.1	0.00%
eCSE Total		188	105.5	0.01%			711.3	
d43	ECDF	301	4,524.4	0.34%	4,524.4	0.34%	3,397.3	0.26%

Internal Total 173 475.8 0.04% 475.8 0.04% 97.0 0.01%	Project	Project	Number	Charged	Charged	Used kAUs	Utilisation	Allocated	Allocation
d25 Research 79 S51.9 0.04% S51.9 0.04% 424.7 0.03% d56 Research 257 4.143.4 0.31% 4.143.4 0.31% 5.139.3 0.39% d66 Research 0 0.0 0.00% 0.0 0.00% 0.0 0.00% d65 Research 0 0.0 0.00% 0.0 0.00% 342.5 0.03% d66 Research 0 0.0 0.00% 0.0 0.00% 342.5 0.03% d65 Research 0 0.0 0.00% 0.0 0.00% 342.5 0.03% d65 Research 0 0.0 0.00% 0.0 0.00% 342.5 0.03% d67 Research 28 212.0 0.02% 212.0 0.02% 1.292.1 0.16% d67 Research 92 435.8 0.03% 435.9 0.03% 578.0 0.04% d67 Research 92 435.8 0.03% 435.9 0.03% 578.0 0.04% d67 Research 0 0.0 0.00% 0.0 0.00% 1.69.9 0.01% d67 Research 0 0.0 0.00% 0.0 0.00% 1.69.9 0.01% d68 Research 28 40.4 0.03% 340.4 0.03% 42.46 0.32% d68 Research 29 53.8 0.00% 53.8 0.00% 340.4 0.03% 42.46 0.32% d69 Research 29 53.8 0.00% 53.8 0.00% 363.8 0.03% d610 Research 3 0.3 0.05% d114 Research 82 4.010.2 0.30% 4.010.2 0.30% 6.341.5 0.03% d114 Research 82 4.010.2 0.30% 4.010.2 0.30% 6.341.5 0.02% d121 Research 0 0.0 0.00%			of Jobs	kAUs	Utilisation			kAUs	
dSS Research 81 96.1 0.01% 96.1 0.01% 5.139.3 0.39% d60 Research 0 0.0 0.00% 0.0 0.00% 204.0 0.02% d68 Research 0 0.0 0.00% 0.0 0.00% 204.0 0.02% d68 Research 0 0.0 0.00% 0.0 0.00% 342.5 0.03% d68 Research 28 212.0 0.02% 212.0 0.02% 1.292.1 0.10% d67 Research 28 212.0 0.02% 435.9 0.03% 578.0 0.04% d71 Research 92 435.8 0.03% 435.9 0.03% 578.0 0.04% d72 Research 0 0.0 0.00% 0.0 0.00% 0.0 0.00% 1.455.5 0.11% d68 Research 0 0.0 0.00% 0.0 0.00% 0.0 0.00% 1.455.5 0.11% d68 Research 0 0.0 0.00% 0.0 0.00% 0.2 0.00% 21.2 0.00% d68 Research 29 53.8 0.00% 340.4 0.03% 4246.6 0.32% d100 Research 29 53.8 0.00% 53.8 0.00% 363.8 0.03% d114 Research 30 0.3 0.00% 0.4 0.00% 4247 0.03% d114 Research 82 4,010.2 0.30% 4,010.2 0.00% 343.1 0.63% d120 Research 0 0.0 0.00% 0.0 0.00% 312.5 0.03% d120 Research 0 0.0 0.00% 0.0 0.00% 312.5 0.02% d121 Research 0 0.0 0.00% 0.0 0.00% 312.5 0.02% d121 Research 0 0.0 0.00% 0.0 0.00% 325.5 0.02% d137 Research 0 0.0 0.00% 0.0 0.00% 2547.9 0.19% d141 Research 29 337.8 0.01% 358.5 0.05% 2547.9 0.19% d142 Research 0 0.0 0.00% 0.0 0.00% 2541.8 0.02% d141 Research 29 337.8 0.01% 358.5 0.05% 2547.9 0.19% d142 Research 0 0.0 0.00% 0.0 0.00% 2541.8 0.02% d144 Research 0 0.0 0.00% 0.0 0.00% 2541.8 0.02% d143 Research 0 0.0 0.00% 0.0 0.00% 2541.8 0.02% d144 Research 0 0.0 0.00% 0.0 0.00% 2541.9 0.02% d144 Research 0 0.0 0.00% 0.0 0.00% 2541.9 0.02% d144 Research 0 0.0 0.00% 0.0 0.00% 2541.9 0.03% d144 Research 0 0.0 0.00% 0.0 0.00% 0.0 0.00% 0.0 0.00% 0.0 0.00% 0.0 0.00%		ECDF							
debt Research 257									
d80 Research 0 0.0 0.00% 0.0 0.00% 342.5 0.03% d65 Research 0 0.0 0.00% 0.0 0.00% 342.5 0.03% d65 Research 28 212.0 0.02% 212.0 0.02% 1.292.1 0.10% d67 Research 92 435.8 0.03% 435.9 0.03% 578.0 0.04% d71 Research 92 435.8 0.03% 435.9 0.03% 578.0 0.04% d72 Research 0 0.0 0.00% 0.0 0.00% 0.0 0.00% 1.455.5 0.11% d88 Research 7 0.2 0.00% 0.0 0.00% 0.0 0.00% 1.455.5 0.11% d88 Research 7 0.2 0.00% 0.2 0.00% 0.2 0.00% 0.2 0.00% d66 Research 28 340.4 0.03% 340.4 0.03% 4.246.6 0.32% d100 Research 29 53.8 0.00% 53.8 0.00% 42.46 0.03% d1101 Research 28 4.010.2 0.30% 0.4 0.00% 42.46 0.03% d1101 Research 82 4.010.2 0.30% 4.010.2 0.00% 83.8 0.03% d1120 Research 0 0.0 0.00% 0.0 0.00% 83.8 0.03% d1120 Research 0 0.0 0.00% 0.0 0.00% 312.5 0.03% d1121 Research 0 0.0 0.00% 0.0 0.00% 312.5 0.03% d1141 Research 0 0.0 0.00% 0.0 0.00% 312.5 0.03% d1141 Research 0 0.0 0.00% 0.0 0.00% 2.547.9 0.10% d1141 Research 0 0.0 0.00% 0.0 0.00% 2.547.9 0.19% d1414 Research 0 0.0 0.00% 0.0 0.00% 2.547.9 0.19% d1414 Research 209 317.8 0.01% 3.587.7 0.27% 4.641.3 0.33% d144.4 Research 209 317.8 0.01% 3.587.7 0.27% 4.641.3 0.33% d144.4 Research 32 638.5 0.05% 638.5 0.05% 2.547.9 0.19% d1414 Research 32 638.5 0.05% 638.5 0.05% 2.547.9 0.19% d1414 Research 32 638.5 0.05% 638.5 0.05% 2.547.9 0.19% d1414 Research 32 638.5 0.05% 638.5 0.05% 2.547.9 0.19% d1414 Research 32 638.5 0.05% 638.5 0.05% 2.547.9 0.19% d1414 Research 32 638.5 0.05% 638.5 0.05% 2.547.9 0.19% d1414 Research 32 638.5 0.05% 638.5 0.05% 2.547.9 0.19% d1414 Research 32 638									
dest Research 0									
destance 0									
G67 Research 92 212.0 0.02% 212.0 0.02% 1.292.1 0.10%			-						
d71 Research 92 435.8 0.03% 435.9 0.03% 578.0 0.04% d72 Research 0 0.0 0.00% 0.0 0.00% 1.165.5 0.11% d87 Research 7 0.2 0.00% 0.0 0.00% 1.165.5 0.11% d88 Research 7 0.2 0.00% 0.0 0.00% 1.165.5 0.11% d96 Research 28 340.4 0.03% 340.4 0.03% 4.266.6 0.32% d100 Research 29 53.8 0.00% 53.8 0.00% 363.8 0.03% d101 Research 3 0.3 0.00% 0.4 0.00% 424.7 0.03% d114 Research 0 0.0 0.00% 4.010.2 0.30% 8.341.5 0.83% d120 Research 0 0.0 0.00% 0.0 0.00% 312.5 0.02% d121 Research 0 0.0 0.00% 0.0 0.00% 0.0 0.00% d137 Research 0 0.0 0.00% 0.0 0.00% 0.0 0.00% d142 Research 0 0.0 0.00% 0.0 0.00% 0.0 0.00% d142 Research 145 3.557.7 0.27% 4.641.3 0.35% d142 Research 145 3.557.7 0.27% 4.641.3 0.35% d143 Research 32 33.8 0.05% 638.5 0.05% 638.5 0.05% d144 Research 32 368.5 0.05% 638.5 0.05% 625.77 0.19% d145 Research 32 368.5 0.05% 638.5 0.05% 625.77 0.19% d146 Research 32 368.5 0.05% 638.5 0.05% 625.77 0.19% d147 Taining 15 16 0.00% 0.0 0.00% 1.368.9 0.10% d148 Research 0 0.0 0.00% 0.0 0.00% 2.547.9 0.19% d149 Training 15 16 0.00% 0.4 0.00% 1.71.3 0.01% d149 Training 15 16 0.00% 0.0 0.00% 2.547.9 0.19% d141 Training 28 0.4 0.00% 0.0 0.00% 2.547.9 0.19% d142 Training 10 0.0 0.00% 0.0 0.00% 2.55.5 0.00% d144 Training 15 16 0.00% 0.0 0.00% 2.55.5 0.00% d145 Research 0 0.0 0.00% 0.0 0.00% 0.0 0.00% 0.0 d146 Research 0 0.0 0.00% 0.0 0.00% 0.0 0.00% 0.0 d147 Training 10 0.0 0.00% 0.0 0.00% 0.0 0.00% 0.0 d148 Training 0 0.0 0.00% 0.0 0.00% 0.0 0.00% 0.0 d149 Training			- 1						
d72 Research 0 0.0 0.00% 0.0 0.00% 169.9 0.01% d87 Research 0 0.0 0.00% 0.0 0.00% 1.455.5 0.11% d88 Research 28 340.4 0.03% 340.4 0.03% 4.26.6 0.32% d86 Research 28 340.4 0.03% 340.4 0.03% 4.26.6 0.32% d100 Research 29 53.8 0.00% 53.8 0.00% 383.8 0.03% d100 Research 3 0.3 0.00% 0.4 0.00% 343.8 0.03% d100 Research 3 0.3 0.00% 0.4 0.00% 383.8 0.03% d110 Research 82 4.010.2 0.35% 4.010.2 0.35% 4.010.2 0.35% 3.31.5 0.63% d112 Research 0 0.0 0.00% 0.0 0.00% 0.0 0.00% 3.32.5 0.02% d121 Research 0 0.0 0.00% 0.0 0.00% 0.0 0.00% 2.447.8 0.19% d141 Research 29 137.8 0.01% 0.0 0.00% 0.0 0.00% 2.447.8 0.19% d141 Research 44 3.557.7 0.27% 3.557.7 0.27% 4.641.3 0.35% d143 Research 0 0.0 0.00% 0.0 0.00% 0.0 0.00% 0.0 0.00% d144 Research 0 0.0 0.00% 0.0 0.00% 0.0 0.00% d144 Research 0 0.0 0.00% 0.0 0.00% 0.0 0.00% 0.0 0.00% d144 Research 0 0.0 0.00% 0.00% 0.									
d87									
d88 Research 28 340.4 0.03% 340.4 0.03% 21.2 0.00% d100 Research 28 340.4 0.03% 340.4 0.03% 42.46.6 0.32% d101 Research 29 53.8 0.00% 0.4 0.00% 42.7 0.03% d114 Research 0 0.0 0.00% 0.0 0.00% 42.7 0.03% d120 Research 0 0.0 0.00% 0.0 0.00% 312.6 0.02% d121 Research 0 0.0 0.00% 0.0 0.00% 25.47.9 0.19% d141 Research 145 3.557.7 0.27% 4.641.3 0.35% d144 Research 145 3.557.7 0.27% 4.641.3 0.35% d144 Research 0 0.0 0.00% 0.0 0.00% 4.282.8 0.32% d145 Research 32 638.5 0.05%									
d96									
d100				-		-			
d101 Research 3									
d114									
d120									
d121 Research 0									
d137 Research 0 0.0 0.00% 0.0 0.00% 2,547.9 0.19% 0.114 Research 209 137.8 0.011% 138.2 0.011% 254.8 0.02% 0.02% 0.00%									
d141									
d142 Research 145 3,557,7 0.27% 3,557,7 0.27% 4,641.3 0.35% d143 Research 0 0.0 0.00% 0.0 0.00% 4,282.8 0.32% d144 Research 32 638.5 0.05% 638.5 0.05% 2,527.7 0.19% d145 Research 0 0.0 0.00% 0.0 0.00% 2,547.9 0.19% d132 Industrial 8 57.9 0.00% 57.9 0.00% 220.3 0.02% x08 Industrial 104 413.5 0.03% 413.5 0.03% 1,358.9 0.10% d144 Training 115 1.6 0.00% 1.6 0.00% 25.5 0.00% d144 Training 28 0.4 0.00% 0.4 0.00% 171.3 0.01% d122 Training 133 118.7 0.01% 160.0 0.01% 1,727.0 0.13% d133 Training 0 0.0 0.00% 0.0 0.00% 42.5 0.00% d141 Service 59 879.6 0.07% 879.6 0.07% 851.6 0.06% d144 Service 0 0.0 0.00% 0.0 0.00% 424.7 0.03% d134 Service 0 0.0 0.00% 0.0 0.00% 424.7 0.03% d134 Service 0 0.0 0.00% 0.0 0.00% 424.7 0.03% d134 Service 0 0.0 0.00% 0.0 0.00% 424.7 0.03% d134 Service 0 0.0 0.00% 0.0 0.00% 424.7 0.03% d134 Service 0 0.0 0.00% 0.0 0.00% 424.7 0.03% d134 Service 0 0.0 0.00% 0.0 0.00% 424.7 0.03% d134 Service 0 0.0 0.00% 0.0 0.00% 424.7 0.03% d134 Service 0 0.0 0.00% 0.0 0.00% 424.7 0.03% d134 Service 0 0.0 0.00% 0.0 0.00% 424.7 0.03% d135 0.05% 0.0 0.00% 0.0 0.00% 0.0 0.00% 424.7 0.03% d135 0.05% 0.0			-						
d143 Research 0 0.0 0.0% 0.0 0.00% 4.282 8 0.32% d144 Research 32 638.5 0.05% 638.5 0.05% 2.527.7 0.19% d145 Research 0 0.0 0.00% 0.0 0.00% 2.547.9 0.19% d132 Industrial 8 57.9 0.00% 57.9 0.00% 203.9 0.02% x08 Industrial 104 413.5 0.03% 413.5 0.03% 1.368.9 0.10% d74 Training 115 1.6 0.00% 1.6 0.00% 25.5 0.00% d104 Training 28 0.4 0.00% 0.4 0.00% 171.3 0.01% d122 Training 133 118.7 0.01% 160.0 0.01% 1,727.0 0.13% d133 Training 0 0.0 0.00% 0.0 0.00% 42.5 0.00% e482 Training 0 0.0 0.00% 0.0 0.00% 42.5 0.00% d131 Service 59 879.6 0.07% 879.6 0.07% 851.6 0.06% d134 Service 0 0.0 0.00% 0.0 0.00% 424.7 0.03% w06 Service 0 0.0 0.00% 0.0 0.00% 85.6 0.02% y01 Service 0 0.0 0.00% 0.0 0.00% 8.5 0.00% y02 Service 3 0.4 0.00% 0.4 0.00% 169.9 0.01% y07 Service 20 1.5 0.00% 0.4 0.00% 169.9 0.01% y07 Service 3 0.4 0.00% 0.4 0.00% 424.7 0.03% z15 Service 6 0.3 0.00% 0.3 0.00% 424.7 0.03% z16 Service 3 0.4 0.00% 0.0 0.00% 424.7 0.03% z16 Service 3 0.4 0.00% 0.0 0.00% 424.7 0.03% z15 Service 3 0.4 0.00% 0.0 0.00% 424.7 0.03% z16 Service 3 0.4 0.00% 0.0 0.00% 424.7 0.03% z16 Service 3 0.4 0.00% 0.0 0.00% 424.7 0.03% z17 Service 3 0.4 0.00% 0.0 0.00% 424.7 0.03% z18 Service 3 0.4 0.00% 0.0 0.00% 424.7 0.03% z19 Service 3 0.4 0.00% 0.0 0.00% 424.7 0.03% z19 Service 3 0.4 0.00% 0.0 0.00% 424.7 0.03% z19 Service 3 0.6 0.00% 0.0 0.00% 424.7 0.03% z19 Service 3 0.6 0.00% 0.0 0.00% 424.7 0.03% z19 Service 3 0.6 0.00% 0.0 0.00% 55.6 0.00% supercom									
d144 Research 32 638.5 0.05% 638.5 0.05% 2.527.7 0.19% d145 Research 0 0.0 0.00% 0.0 0.00% 2.547.9 0.19% d132 Industrial 8 57.9 0.00% 57.9 0.00% 2.537.9 0.02% x08 Industrial 104 413.5 0.03% 413.5 0.03% 1.358.9 0.10% d74 Training 28 0.4 0.00% 0.4 0.00% 1.13 0.01% d122 Training 133 118.7 0.01% 160.0 0.01% 1.727.0 0.13% d133 Training 0 0.0 0.00% 0.0 0.00% 2.5.5 0.00% d143 Training 0 0.0 0.00% 0.0 0.00% 509.6 0.04% d131 Service 59 879.6 0.07% 879.6 0.07% 851.6 0.06% d134 Service 0 0.0 0.00% 0.0 0.00% 24.5 0.00% d134 Service 0 0.0 0.00% 0.0 0.00% 255.2 0.02% d134 Service 0 0.0 0.00% 0.0 0.00% 256.2 0.02% d134 Service 0 0.0 0.00% 0.0 0.00% 256.2 0.02% d134 Service 0 0.0 0.00% 0.0 0.00% 256.2 0.02% d134 Service 0 0.0 0.00% 0.0 0.00% 256.2 0.02% d134 Service 0 0.0 0.00% 0.0 0.00% 256.2 0.02% d134 Service 0 0.0 0.00% 0.0 0.00% 256.2 0.02% d134 Service 0 0.0 0.00% 0.0 0.00% 256.2 0.02% d134 Service 0 0.0 0.00% 0.0 0.00% 256.2 0.02% d134 Service 0 0.0 0.00% 0.0 0.00% 256.2 0.02% d15									
d145 Research 0									
Material Material									
X08									
Directors Training 115			104						
d104 Training 28			115						
d122 Training 133 118.7 0.01% 160.0 0.01% 1,727.0 0.13% d133 Training 0 0.0 0.00% 0.0 0.00% 42.5 0.00% e482 Training 0 0.0 0.00% 0.0 0.00% 50.0 0.04% d131 Service 59 879.6 0.07% 879.6 0.07% 851.6 0.06% d134 Service 0 0.0 0.00% 0.0 0.00% 0.0 0.00% 424.7 0.03% w06 Service 0 0.0 0.00% 0.0 0.00% 256.2 0.02% y01 Service 0 0.0 0.00% 0.0 0.00% 8.5 0.00% y02 Service 3 0.4 0.00% 0.4 0.00% 169.9 0.01% y07 Service 20 1.5 0.00% 1.5 0.00% 169.9 0.01% 202 Service 6 0.3 0.00% 0.3 0.00% 424.7 0.03% 215 Service 0 0.0 0.00% 0.0 0.00% 423.5 0.03% 215 Service 0 0.0 0.00% 0.0 0.00% 423.5 0.03% 216 Service 0 0.0 0.00% 0.0 0.00% 423.5 0.03% 217 Service 13 55.6 0.00% 55.6 0.00% 424.7 0.03% 299 Service 31 0.6 0.00% 0.6 0.00% 8.5 0.00% d84 UE Seedcom 0 0.0 0.00% 0.0 0.00% 8.5 0.00% d84.9 0.01% d140 UE Seedcom 0 0.0 0.00% 0.0 0.00% 212.3 0.02% d83 UE Seedcom 0 0.0 0.00% 0.0 0.00% 212.3 0.02% d83 UE Seedcom 0 0.0 0.00% 0.0 0.00% 5.5 0.00% 0.0 0.00%		9	28			0.4			
Heat			133	118.7		160.0			
Main	d133		0	0.0	0.00%	0.0	0.00%	42.5	0.00%
Mole Service O O.0 O.00% O.0 O.00% A24.7 O.03%	e482	Training	0	0.0	0.00%	0.0	0.00%	509.6	0.04%
w06 Service 0 0.0 0.00% 0.0 0.00% 256.2 0.02% y01 Service 0 0.0 0.00% 0.0 0.00% 8.5 0.00% y02 Service 3 0.4 0.00% 0.4 0.00% 169.9 0.01% y07 Service 20 1.5 0.00% 1.5 0.00% 169.9 0.01% z02 Service 6 0.3 0.00% 0.3 0.00% 424.7 0.03% z15 Service 0 0.0 0.00% 0.0 0.00% 423.5 0.03% z16 Service 0 0.0 0.00% 55.6 0.00% 423.5 0.03% z17 Service 13 55.6 0.00% 55.6 0.00% 424.7 0.03% z99 Service 31 0.6 0.00% 0.6 0.00% 8.5 0.00% d135 UeS Seedcorn 0	d131	Service	59	879.6	0.07%	879.6	0.07%	851.6	0.06%
y01 Service 0 0.0 0.00% 0.0 0.00% 8.5 0.00% y02 Service 3 0.4 0.00% 0.4 0.00% 169.9 0.01% y07 Service 20 1.5 0.00% 1.5 0.00% 169.9 0.01% z02 Service 6 0.3 0.00% 0.3 0.00% 424.7 0.03% z15 Service 0 0.0 0.00% 0.0 0.00% 423.5 0.03% z16 Service 0 0.0 0.00% 0.0 0.00% 423.5 0.03% z17 Service 13 55.6 0.00% 55.6 0.00% 424.7 0.03% z17 Service 31 0.6 0.00% 55.6 0.00% 424.7 0.03% d84 UoE Seedcorn 0 0.0 0.00% 0.0 0.00% 8.5 0.00% d83 UoE Seedcorn 0 </td <td>d134</td> <td>Service</td> <td>0</td> <td>0.0</td> <td>0.00%</td> <td>0.0</td> <td>0.00%</td> <td></td> <td></td>	d134	Service	0	0.0	0.00%	0.0	0.00%		
y02 Service 3 0.4 0.00% 0.4 0.00% 169.9 0.01% y07 Service 20 1.5 0.00% 1.5 0.00% 169.9 0.01% z02 Service 6 0.3 0.00% 0.3 0.00% 424.7 0.03% z15 Service 0 0.0 0.00% 0.0 0.00% 423.5 0.03% z16 Service 0 0.0 0.00% 0.0 0.00% 424.7 0.03% z17 Service 13 55.6 0.00% 55.6 0.00% 424.7 0.03% z29 Service 31 0.6 0.00% 0.6 0.00% 8.5 0.00% d84 UoE Seedcorn 0 0.0 0.00% 0.0 0.00% 84.9 0.01% d135 UoE Seedcorn 0 0.0 0.00% 0.0 0.00% 212.3 0.02% d83 UoE Seedcorn <		Service	0	0.0					
Note			-	0.0		0.0			
Z02 Service 6				0.4					
Z15									
Z16									
217 Service 13 55.6 0.00% 55.6 0.00% 424.7 0.03% 299 Service 31 0.6 0.00% 0.6 0.00% 8.5 0.00% d84 UoE Seedcom 0 0.0 0.00% 0.0 0.00% 84.9 0.01% d135 UoE Seedcom 0 0.0 0.00% 0.0 0.00% 196.1 0.01% d140 UoE Seedcom 0 0.0 0.00% 0.0 0.00% 196.1 0.01% d140 UoE Seedcom 0 0.0 0.00% 0.0 0.00% 212.3 0.02% d83 UoE 57 914.2 0.07% 914.2 0.07% 5,176.6 0.39% Supercomputing 1,950 21,176.9 1.61% 21,218.8 1.61% 59,613.2 4.52% Total			-						
Service 31									
May May									
Mathematical Properties Mathematical Pro									
d140 UoE Seedcorn 0 0.0 0.00% 0.0 0.00% 212.3 0.02% d83 UoE 57 914.2 0.07% 914.2 0.07% 5,176.6 0.39% Supercomputing 0 0.0 0.00% 0.0 0.00% 1,054.9 0.08% Supercomputing 1,950 21,176.9 1.61% 21,218.8 1.61% 59,613.2 4.52% Total 70 0.00% 3.5 0.00% 594.5 0.05% y21 Service 0 0.0 0.00% 0.0 0.00% 78.3 0.01% x19 Service 376 124.2 0.01% 124.2 0.01% 5,520.5 0.42% CSE Total 576 127.7 0.01% 127.7 0.01% 6,193.4 0.47% i18 Industrial 0 0.0 0.00% 0.0 0.00% 3,210.9 0.24% w03 Service 173 475.8 0.04%									
Mail									
Supercomputing d108									
DirectorsTime			5/	914.2	0.07%	914.2	0.07%	5,776.6	0.39%
Supercomputing 1,950 21,176.9 1.61% 21,218.8 1.61% 59,613.2 4.52%			0	0.0	0.000/	0.0	0.000/	1 054 0	0.000/
DirectorsTime Total 1,950 21,176.9 1.61% 21,218.8 1.61% 59,613.2 4.52% 1.52% 1.61% 1.61% 1.61% 1.61% 1.61% 59,613.2 4.52% 1.61%			٩	0.0	0.00%	0.0	0.00%	1,054.9	0.06%
Total y14 Training 200 3.5 0.00% 3.5 0.00% 594.5 0.05% y21 Service 0 0.0 0.00% 0.0 0.00% 78.3 0.01% z19 Service 376 124.2 0.01% 124.2 0.01% 5,520.5 0.42% CSE Total 576 127.7 0.01% 127.7 0.01% 6,193.4 0.47% i18 Industrial 0 0.0 0.00% 0.0 0.00% 3,210.9 0.24% Industrial Total 0 0.0 0.00% 0.0 0.00% 3,210.9 0.24% w03 Service 173 475.8 0.04% 475.8 0.04% 97.0 0.01% Internal Total 173 475.8 0.04% 475.8 0.04% 97.0 0.01%			1 050	21 176 0	1 61%	21 218 8	1 61%	59 613 2	4 52%
y14 Training 200 3.5 0.00% 3.5 0.00% 594.5 0.05% y21 Service 0 0.0 0.00% 0.0 0.00% 78.3 0.01% z19 Service 376 124.2 0.01% 124.2 0.01% 5,520.5 0.42% CSE Total 576 127.7 0.01% 127.7 0.01% 6,193.4 0.47% i18 Industrial 0 0.0 0.00% 0.0 0.00% 3,210.9 0.24% Industrial Total 0 0.0 0.00% 0.0 0.00% 3,210.9 0.24% w03 Service 173 475.8 0.04% 475.8 0.04% 97.0 0.01% Internal Total 173 475.8 0.04% 475.8 0.04% 97.0 0.01%			1,930	21,170.9	1.01/6	21,210.0	1.01/0	09,013.2	4.52 /0
y21 Service 0 0.0 0.00% 0.0 0.00% 78.3 0.01% z19 Service 376 124.2 0.01% 124.2 0.01% 5,520.5 0.42% CSE Total 576 127.7 0.01% 127.7 0.01% 6,193.4 0.47% i18 Industrial 0 0.0 0.00% 0.0 0.00% 3,210.9 0.24% Industrial Total 0 0.0 0.00% 0.0 0.00% 3,210.9 0.24% w03 Service 173 475.8 0.04% 475.8 0.04% 97.0 0.01% Internal Total 173 475.8 0.04% 475.8 0.04% 97.0 0.01%		Training	200	3.5	0.00%	3.5	0.00%	594 5	0.05%
z19 Service 376 124.2 0.01% 124.2 0.01% 5,520.5 0.42% CSE Total 576 127.7 0.01% 127.7 0.01% 6,193.4 0.47% i18 Industrial 0 0.0 0.00% 0.0 0.00% 3,210.9 0.24% Industrial Total 0 0.0 0.00% 0.0 0.00% 3,210.9 0.24% w03 Service 173 475.8 0.04% 475.8 0.04% 97.0 0.01% Internal Total 173 475.8 0.04% 475.8 0.04% 97.0 0.01%									
CSE Total 576 127.7 0.01% 127.7 0.01% 6,193.4 0.47% i18 Industrial 0 0.0 0.00% 0.0 0.00% 3,210.9 0.24% Industrial Total 0 0.0 0.00% 0.0 0.00% 3,210.9 0.24% w03 Service 173 475.8 0.04% 475.8 0.04% 97.0 0.01% Internal Total 173 475.8 0.04% 475.8 0.04% 97.0 0.01%									
i18 Industrial 0 0.0 0.00% 0.0 0.00% 3,210.9 0.24% Industrial Total 0 0.0 0.00% 0.0 0.00% 3,210.9 0.24% w03 Service 173 475.8 0.04% 475.8 0.04% 97.0 0.01% Internal Total 173 475.8 0.04% 475.8 0.04% 97.0 0.01%		33.1.00							
Industrial Total 0 0.0 0.00% 0.0 0.00% 3,210.9 0.24% w03 Service 173 475.8 0.04% 475.8 0.04% 97.0 0.01% Internal Total 173 475.8 0.04% 475.8 0.04% 97.0 0.01%		Industrial						·	
w03 Service 173 475.8 0.04% 475.8 0.04% 97.0 0.01% Internal Total 173 475.8 0.04% 475.8 0.04% 97.0 0.01%									
Internal Total 173 475.8 0.04% 475.8 0.04% 97.0 0.01%		Service	_						0.01%
			78,992	1,078,899.6		1,085,854.0		1,446,423.6	



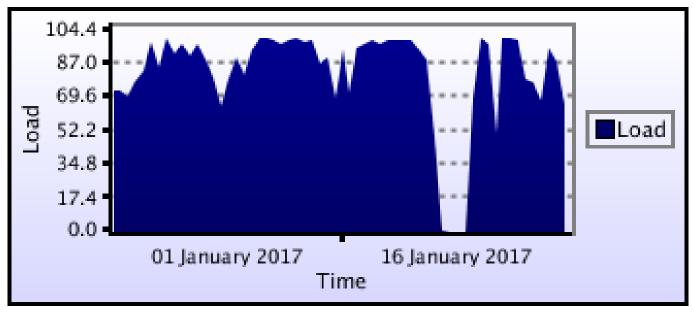




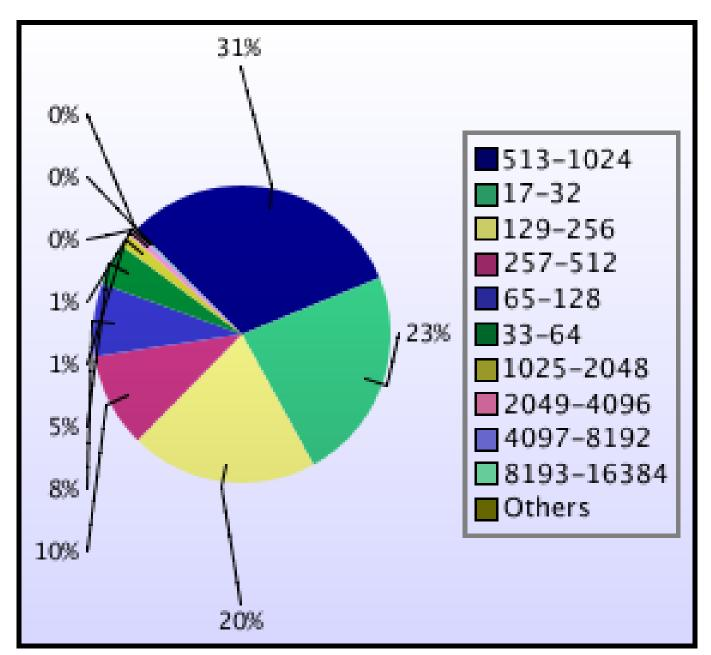
kAUs (by Size)

10 100 (b) 01=0)		
Size	kAUs	Number of Jobs
17-32	12,645.895	18,324
33-64	11,484.151	3,627
65-128	70,582.762	6,229
129-256	206,244.406	16,107
257-512	166,333.604	8,092
513-1024	218,126.234	24,714
1025-2048	153,958.943	1,111
2049-4096	123,430.969	455
4097-8192	63,343.007	182
8193-16384	41,987.04	110
16385-32768	5,809.126	29
32769-65536	49.68	1
65537-131072	660.685	1

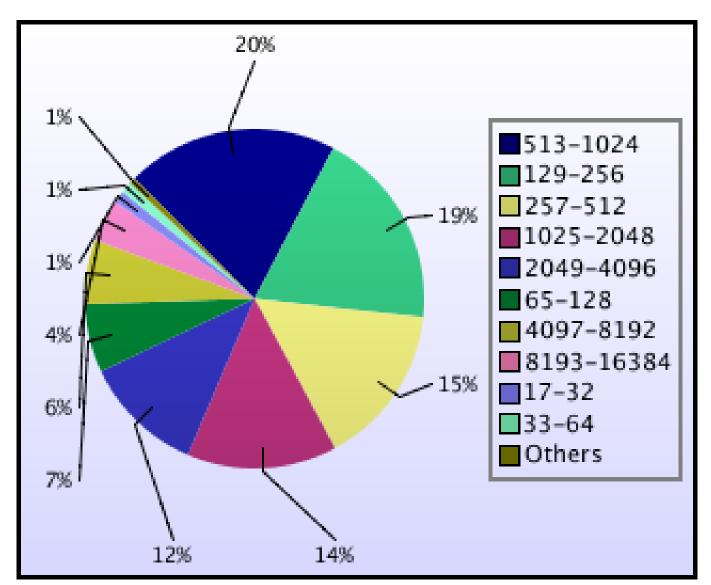
Load plots



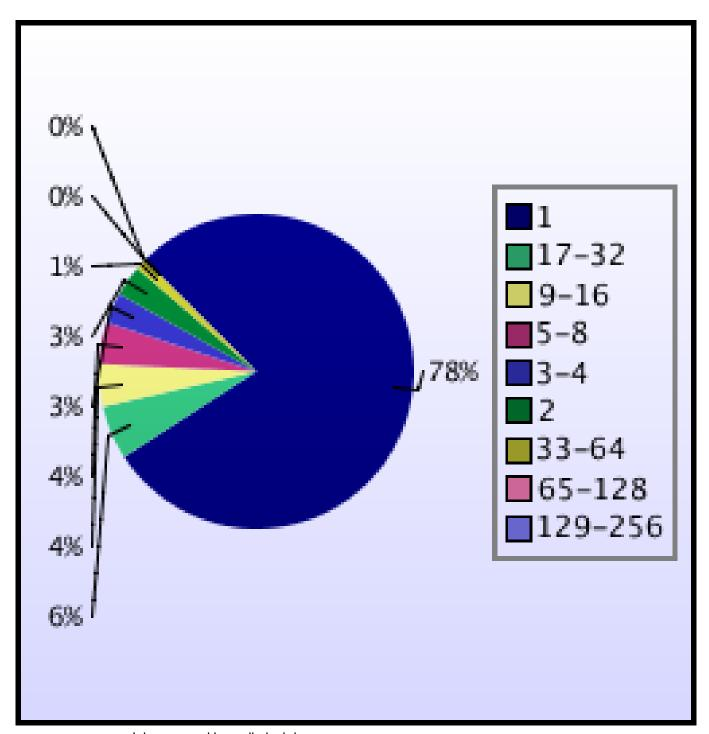
Percentage load on machine



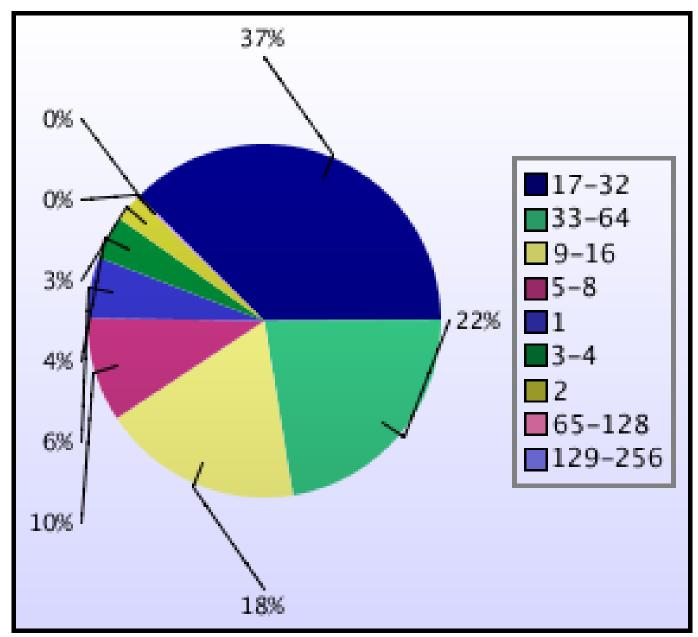
Jobs by Size



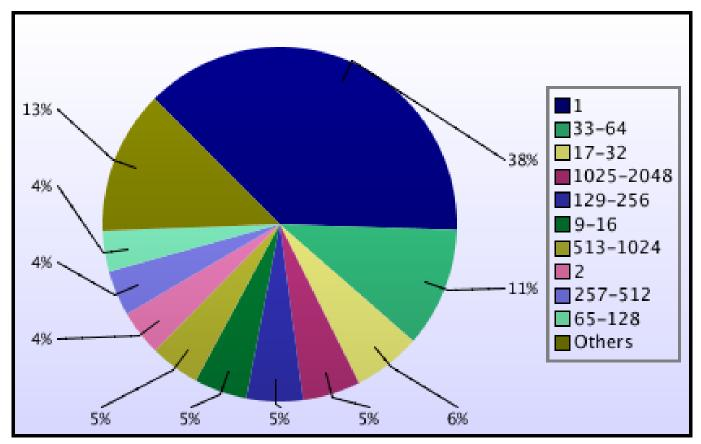
kAUs used by Size



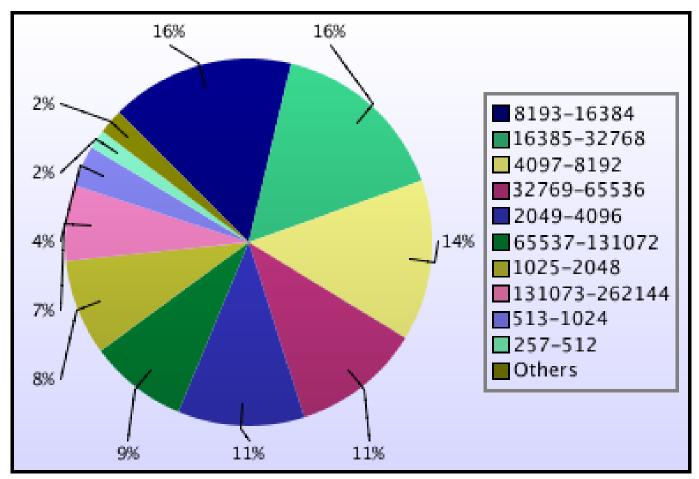
Jobs grouped by wall-clock-hours



kAUs used grouped by wall-clock-hours



Jobs grouped by core-hours

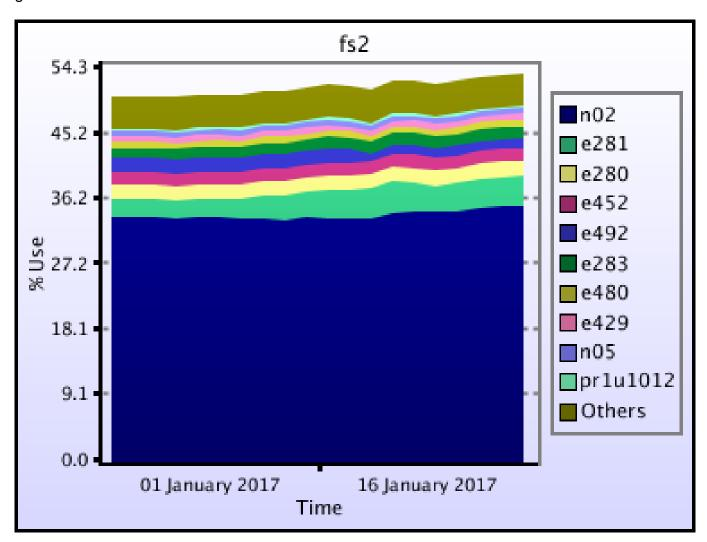


kAUs used grouped by core-hours

Disk usage

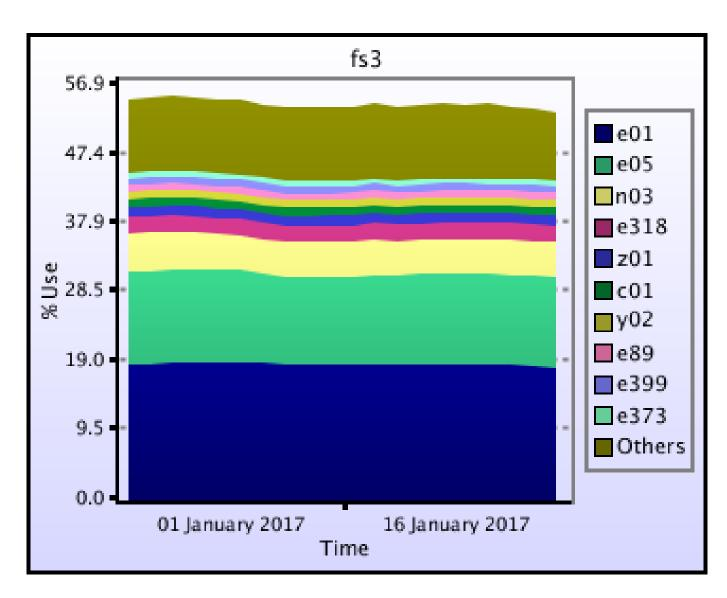
Disk usage for work (fs2)

This is a plot of Disk Use on fs2 against time. The plot is divided into a number of classes according to Project. This is a stacked plot so the top of the plot represents the total usage at a given time.



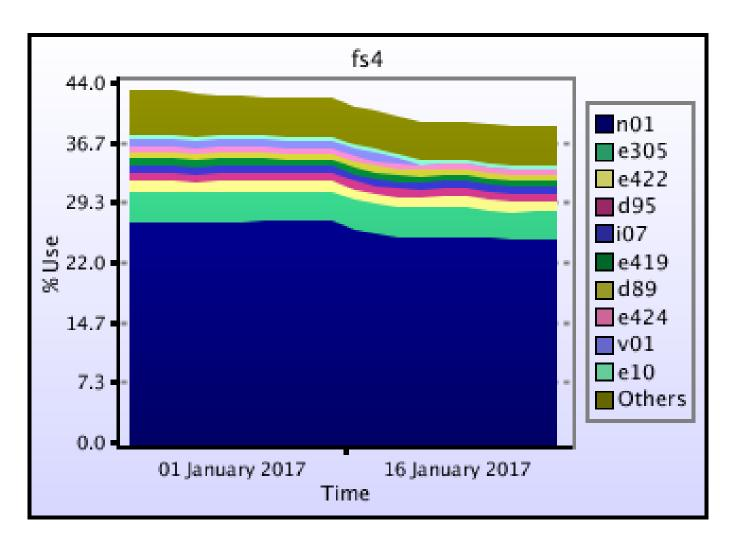
Disk usage for work (fs3)

This is a plot of Disk Use on fs3 against time. The plot is divided into a number of classes according to Project. This is a stacked plot so the top of the plot represents the total usage at a given time.



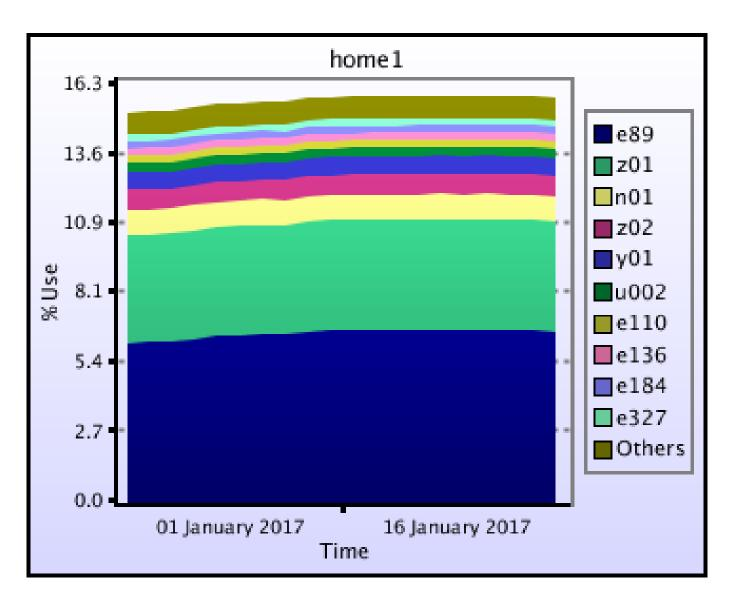
Disk usage for work (fs4)

This is a plot of Disk Use on fs4 against time. The plot is divided into a number of classes according to Project. This is a stacked plot so the top of the plot represents the total usage at a given time.



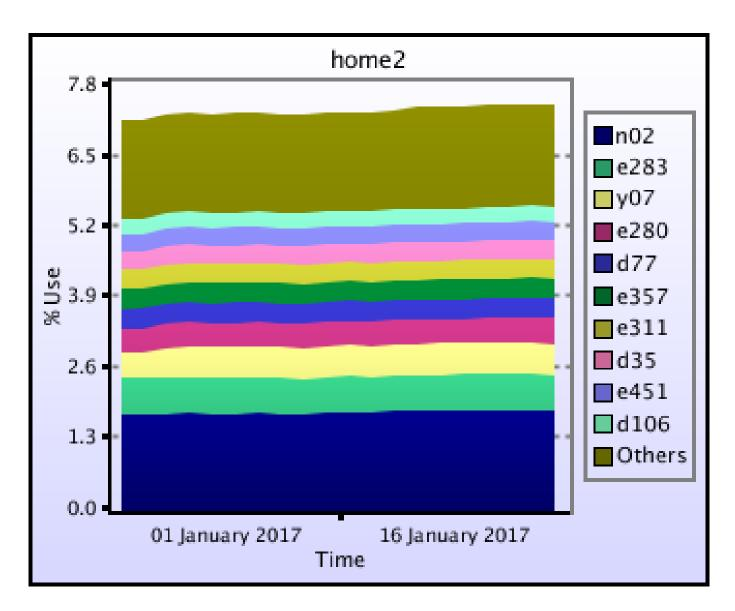
Disk usage for home (home1)

This is a plot of Disk Use on home1 against time. The plot is divided into a number of classes according to Project. This is a stacked plot so the top of the plot represents the total usage at a given time.



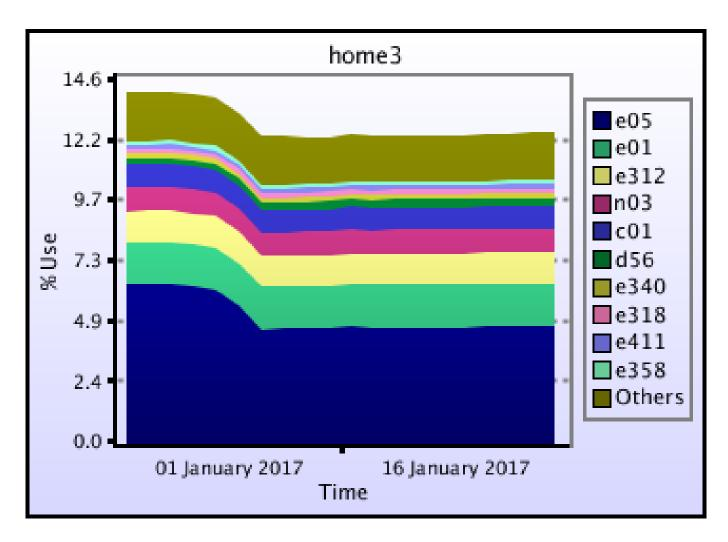
Disk usage for home (home2)

This is a plot of Disk Use on home2 against time. The plot is divided into a number of classes according to Project. This is a stacked plot so the top of the plot represents the total usage at a given time.



Disk usage for home (home3)

This is a plot of Disk Use on home3 against time. The plot is divided into a number of classes according to Project. This is a stacked plot so the top of the plot represents the total usage at a given time.



Disk usage for home (home4)

This is a plot of Disk Use on home4 against time. The plot is divided into a number of classes according to Project. This is a stacked plot so the top of the plot represents the total usage at a given time.

