Image Processing

A case study for a domain decomposed MPI code













Reusing this material



This work is licensed under a Creative Commons Attribution-NonCommercial-ShareAlike 4.0 International License.

http://creativecommons.org/licenses/by-nc-sa/4.0/deed.en_US

This means you are free to copy and redistribute the material and adapt and build on the material under the following terms: You must give appropriate credit, provide a link to the license and indicate if changes were made. If you adapt or build on the material you must distribute your work under the same license as the original.

Acknowledge EPCC as follows: "© EPCC, The University of Edinburgh, www.epcc.ed.ac.uk"

Note that this presentation contains images owned by others. Please seek their permission before reusing these images.



Starting with a big array:





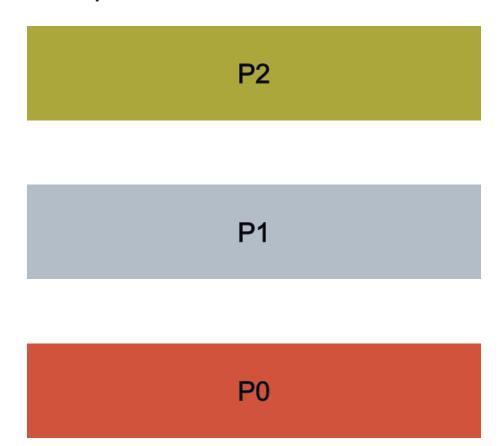
Split it into pieces:







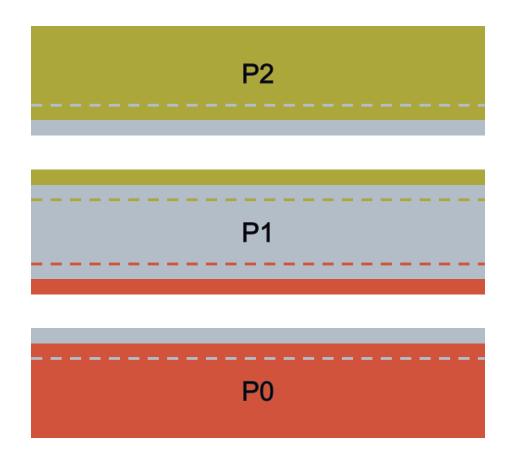
Assign pieces to processors:







Use Halos to deal with interactions

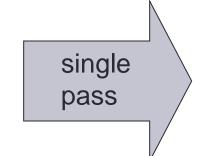







Edge detection / image reconstruction





hundreds of iterations







Edge detection

- Compare pixel to its four nearest neighbours
 - pixel values are from 0 (black) to 255 (white)

$$edge_{i,j} = image_{i+1,j} + image_{1,j+1} + image_{i-1,j} + image_{i,j-1} - 4 image_{i,j}$$

- Pad 2D arrays with halos
 - in serial code, halo values set to white (i.e. 255)





Image reconstruction

- Jacobi Solver to undo the simple edge detection algorithm (a five-point stencil)
 - simple example of discretised partial differential equation with nearest-neighbour interactions
 - actually solving $\nabla^2 image = edge$

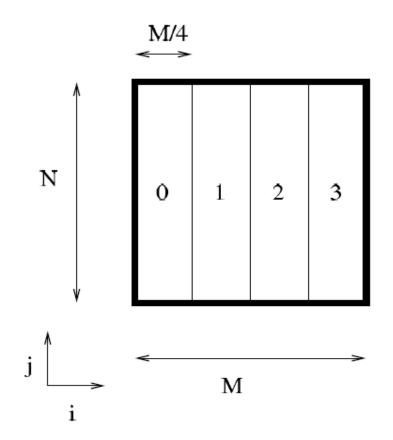
$$new_{i,j} = \frac{1}{4} \left(old_{i+1,j} + old_{1,j+1} + old_{i-1,j} + old_{i,j-1} - edge_{i,j} \right)$$

- Repeat many times
 - in parallel, must update halo values from neighbours every iteration





Different choices in C and Fortran



3	
2	
1	
0	\





The case study

- I provide you with:
 - More detailed printed instruction
 - Tar-ball (Choice of C or Fortran)
 - Input routine
 - Output routine
 - Couple of input files

Tasks

- Write a serial code (with halos for fixed boundary conditions)
 - check that the serial code works!!
- Distribute the work onto the processors; separate reconstructions
- Get the halos exchanged; single reconstruction, identical to serial
- Further suggestions on the instruction sheet



